MONTHLY MEMBERSHIP PROGRESS REPORT

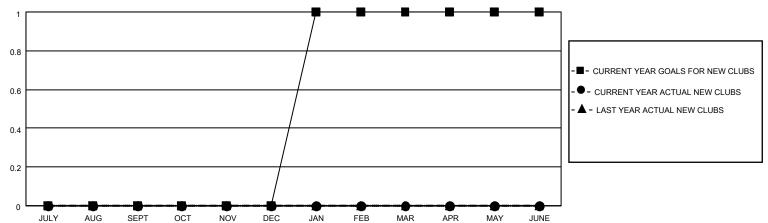
LOCATION SOUTH CAROLINA

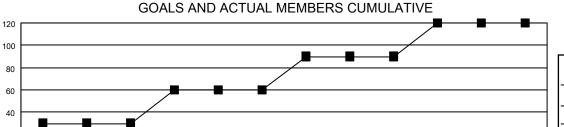
District 32 C

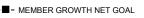
Results as of: 6/30/2022

Clubs				Members				
RESULTS FOR 2021-2022				RESULTS FOR 2021-2022				
QUARTER	NEW CLUB GOAL	NEW CLUBS	DROPPED CLUBS	QUARTER MEMB	BER GROWTH NET GOAL	MEMBER GROWTH ACTUAL	DROPPED MEMBERS ACTUAL (including transfers)	
JULY/AUG/SEPT	0	0	0	JULY/AUG/SEPT	30	43	39	
OCT/NOV/DEC	0	0	0	OCT/NOV/DEC	30	33	39	
JAN/FEB/MAR	1	0	0	JAN/FEB/MAR	30	67	49	
APR/MAY/JUNE	0	0	1	APR/MAY/JUNE	30	59	76	

GOALS AND ACTUAL NEW CLUBS CUMULATIVE







- MEMBER GROWTH ACTUAL

· ▲ - LAST YEAR MEMBERSHIP ACTUAL

DR	OPPED	CLUBS	: 1		
DR	OPPED	МЕМВІ	<u>ERS</u>		
DEC	EASED			31	ı
CLU	B CANC	ELLED		7	⁷
ОТН	IER			165	5
TO	ΓAL			203	3

AUG

SEPT

OCT

NOV

DEC

JAN

FEB

MAR

APR

42 CLUBS OF 60 ADDED 1 OR MORE NEW MEMBERS	GENDER DISTRIBUTION			
WORL NEW WEINBERG	MALE FEMALE NON BINARY PREFER NOT TO ANSWER	938 (67.63%) 449 (32.37%) 0 (0.00%) 0 (0.00%)		
CLICK HERE FOR CUMULATIVE MEMBERSHIP DATA	TOTAL FAMILY UNIT MEMBERS	MILY UNIT MEMBERS 236		
	FAMILY MEMBERS PAYING HALF DUES		120	

MAY

JUNE

20 0 -20 -40 -60

JULY